Overview & Scrutiny Committee 6th February 2024 **Update on Fly Tipping**







Overview

- Fly-tipping Update
- Enforcement Update
- CCTV Update
- Fly Tipping Initiatives
- 2023 Anti Social Behaviour Action Plan





Fly Tipping Proactive & Reactive

Proactive

 Street Cleansing (proactively monitoring/clearing the streets)

Reactive

- Online reporting (web);
- If witnessed these are passed to waste enforcement for investigation.

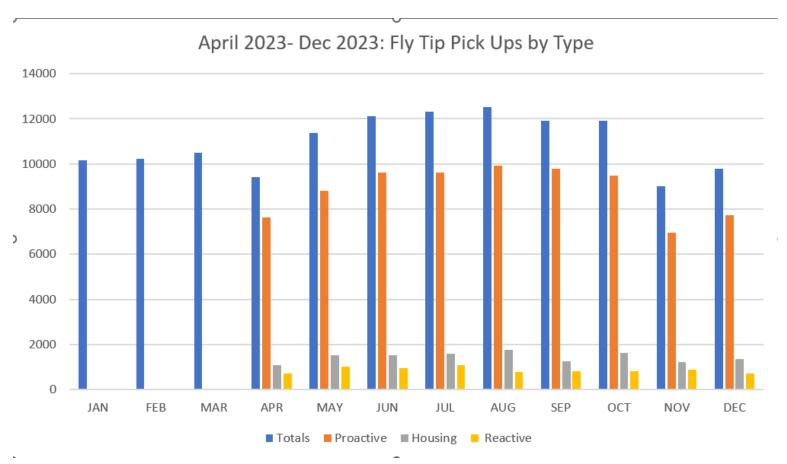


Fly Tip Reports – Proactive & Reactive recorded by Street Cleansing Services

Month	Totals	Proactive	Housing	Reactive
JAN	10,156			
FEB	10,216			
MAR	10,496			
APR	9,418	7,621	1,091	706
MAY	11,369	8,811	1,529	1,029
JUN	12,111	9,622	1,536	953
JUL	12,304	9,629	1,580	1,095
AUG	12,510	9,938	1,774	798
SEP	11,919	9,807	1,276	836
ОСТ	11,903	9,471	1,627	805
NOV	9,023	6,973	1,213	873
DEC	9,799	7,732	1,359	708
Totals	131,224	79,604	12,985	7,803



Reactive & Proactive Fly Tip Collections





Proactive Fly Tip Analysis (April 2023- December 2023)



Land Type Majority of fly tips are found on:

Public Highway 57,625 (82.45%).



Type of Waste Majority of type of waste were:

Black bags – household waste 34,613 (49.52%).



Size of Fly tips Majority of fly tips were:

Car Boot load 33,019 (47.24%).



Complaints Received Waste Enforcement Team





Enforcement April 2023- November 2023 (Dropped Litter & Fly Tipping)

Total FPN Issued	6,564
Total Paid FPNs	2,680
Total Fines (from paid FPNs)	@£140K
FPNs cancelled	342
FPNs outstanding	2,819

Total prosecutions (*)	422 (dropped litter & fly tip)		
	93 (fly tip)		
Total financial penalty (fine;	£197,258		
cost & victim surcharge)			
/*\ a a a unata at the time of mula	liantiam Numbara nubiant to abound		

(*) accurate at the time of publication. Numbers subject to change as cases are progressed through the courts.



Hot spots



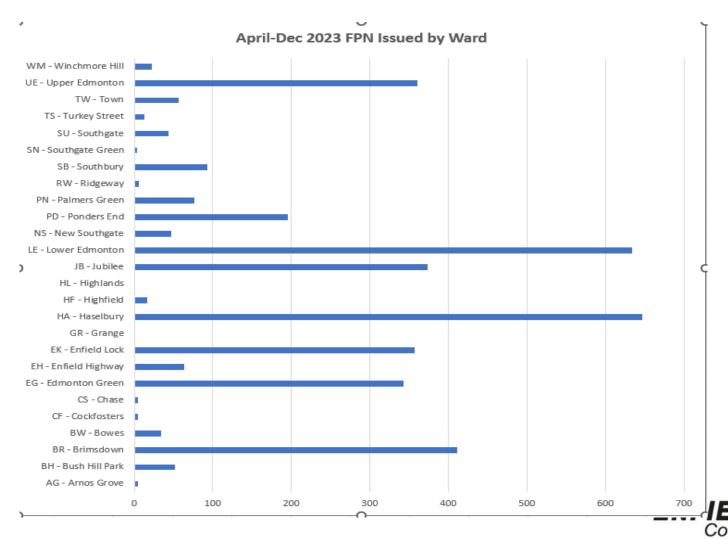




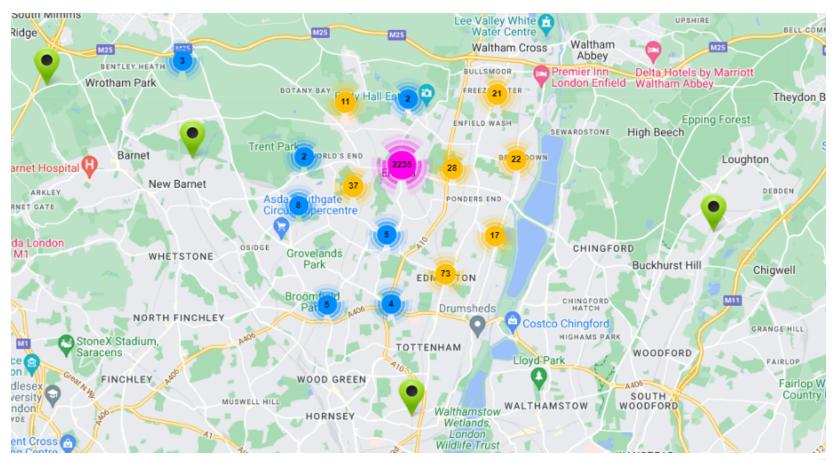




FPNs Issued by Ward April to December 2023



Location Map of FPNs Issued for Fly Tipping (April 2023 to Dec 2023)





CCTV Update

- Since April 2023 we have installed CCTV at 29 different locations.
- 13 re-deployable cameras.
- Identified 9 vehicles involved in fly tipping (all subject to ongoing investigations)



24 hour CCTV is in use for the prevention and detection of Waste Enforcement offences.

Offenders may be prosecuted

System Owner
Waste Enforcement Unit
Tel: 0208 379 1000

www.enfield.gov.uk

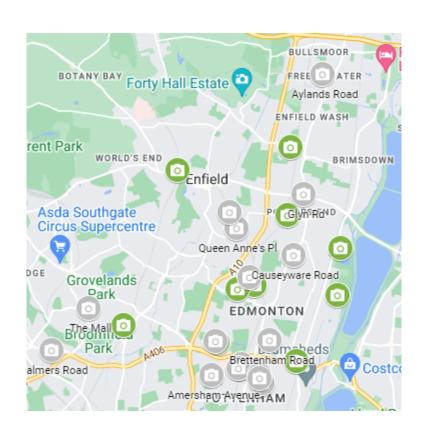




CCTV Location Map

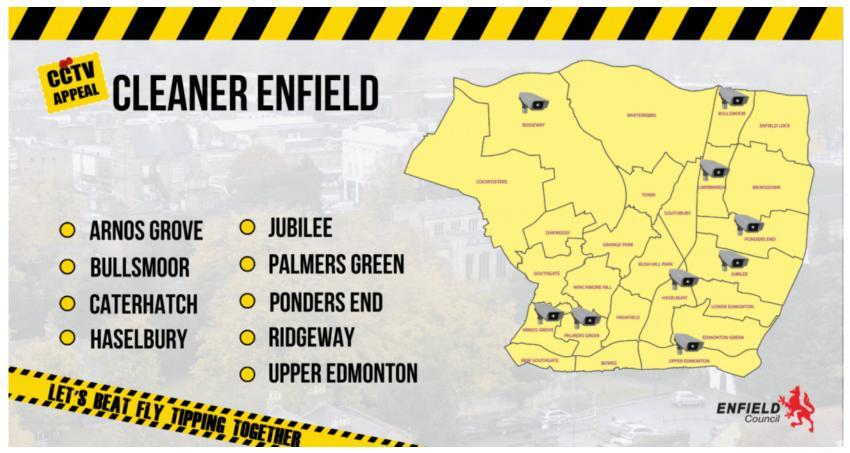
Current locations

- WEU1 (Kingsway LC 1)
- WEU2 (Marlborough Rd LC5)
- WEU3 (Morson Road)
- WEU4 (Bridport Road)
- WEU5 (Pickett's Lock Lane)
- WEU6 (Lopen Road, looking at Hewish Rd)
- WEU7 (Central Avenue Facing the triangle junct...
- Enfield Nomad 1 (Fox Lane, facing Dumayne H...
- Enfield NOMAD 2 (Florence Avenue facing Cha...
- Enfield NOMAD 3 (Stanley Rd facing Arthur Ro...
- LAS KS1 (Kenninghall Rd)





CCTV Location Map





CCTV & Can you Help

- Launched May 2023
- 23 episodes published to date
- Outcomes from CYH
 - 1 x identification report.
 Investigated. No trace.
 - 4 x "door knocks" from CYH
 - 1 resulted in a positive identification& paid FPN
 - 3 resulted in "no trace"
- Feedback
 - Positive action being taken by the Council







Can you Help- Ongoing Work



- Trial One Bridport Road Camera (September 2023)
 - Payment to increase post on social media (twitter)
- Trial Two Stanley Road/Arthur Road Camera (November 2023)
 - Leaflet distribution to all residential properties in 200m radius of camera
- Trial Three Marlborough Road facing Glastonbury Road Camera (January 2024)
 - Payment to increase post on social media (twitter)
 - Leaflet distribution in 200m radius of camera



Trial 2 & 3 – CCTV leaflet



You can report a fly tip/dumped rubbish by calling 020 8379 1000 or go to **www.enfield.gov.uk/cleanerenfield**





Other Initiatives



Bin It To Win It

- Launched August
 2023
- October 2023 An Enfield resident won £50 voucher



Other Initiatives - Floor Stencils

Wilmer Way – N14
 by litter bin near
 house number 54





Brownlow Road N13
 near house no 142
 approaching the
 junction of Bowes
 Road







Other Initiatives

- Joint working with:
 - Housing (HMOs)
 - Commercial Waste Team
 - Joint Task Force Days (waste/parking)
 - Police
 - Community Payback



Community Payback- Alleyway r/o18 Kennedy Avenue, EN3 4PA – Wednesday 12th April 2023









Government Antisocial Behaviour Action Plan 2023

 Government have given Local Authorities tools they need to discourage anti-social behaviour, including higher onthe-spot fines.









Government Antisocial Behaviour Action Plan 2023- League Tables

Table 2: Of those that issued FPNs, these are the 20 local authorities with the highest FPN to incident ratios in 2022/23

Rank of FPNs per incident (1)	Local Authority	Region	FPNs per incident (2)(3)	Total FPNs	Total Enforcement Actions	Total Incidents
1	Brentwood	East	2.1400	1,498	2,663	700
2	Islington	London	1.3785	1,781	3,644	1,292
3	Brighton and Hove	South East	1.0999	2,235	2,785	2,032
4	Enfield	London	0.9257	5,096	11,580	5,505
5	Nuneaton and Bedworth	West Midlands	0.9155	1,712	2,138	1,870
6	Wandsworth	London	0.8592	5,236	18,671	6,094
7	Thurrock	East	0.4716	1,162	2,176	2,464
8	New Forest	South East	0.4097	390	1,598	952
9	Sutton	London	0.4052	2,004	2,789	4,946
10	Ealing	London	0.4018	5,192	10,146	12,922

 Enfield are ranked 4th for highest FPN to incident ratio.



Government Antisocial Behaviour Action Plan 2023- Increasing FPN Levels

Offence	Known As	FPN pre 22/1/24	FPN from 22/1/24	14-day early Payment
Environmental	Littering (dropped	£150	£500	£250
Protection Act	litter and/or dumped			
1990, Section 87 (1)	waste (black bag(s))			
s88				
Environmental	Household/Domestic	£400	£600	£500
Protection Act	waste Duty of Care			
1990, Section 34 (2A)				
Environmental	Fly tipping	£400	£1,000	£500
Protection Act				
1990, Section 33				
Anti-Social	Graffiti and Fly	£80	£500	£250
Behaviour Act	Posting			
2003, Section 43				



Thank you Any Questions?

